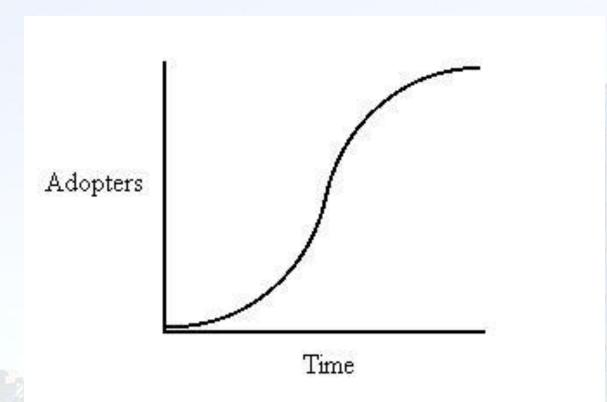


What we need for Londoners

- •An effective warning system for surface water flooding:
 - Reliable
 - •Easy to understand
 - •Maximises response time
 - Affordable
 - •Integrates all sources of flood risk
 - Easy to sign up / communicate



How do we transfer useful elements of the project to benefit more communities across London?

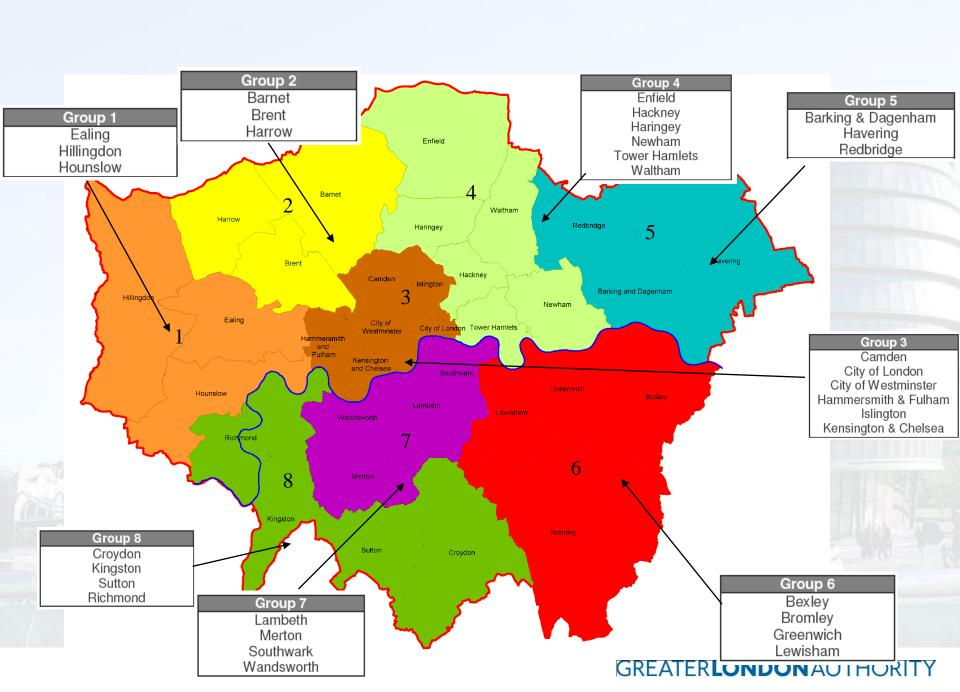
The state of play in London

Early 2007, surface water flood identified as a potential threat

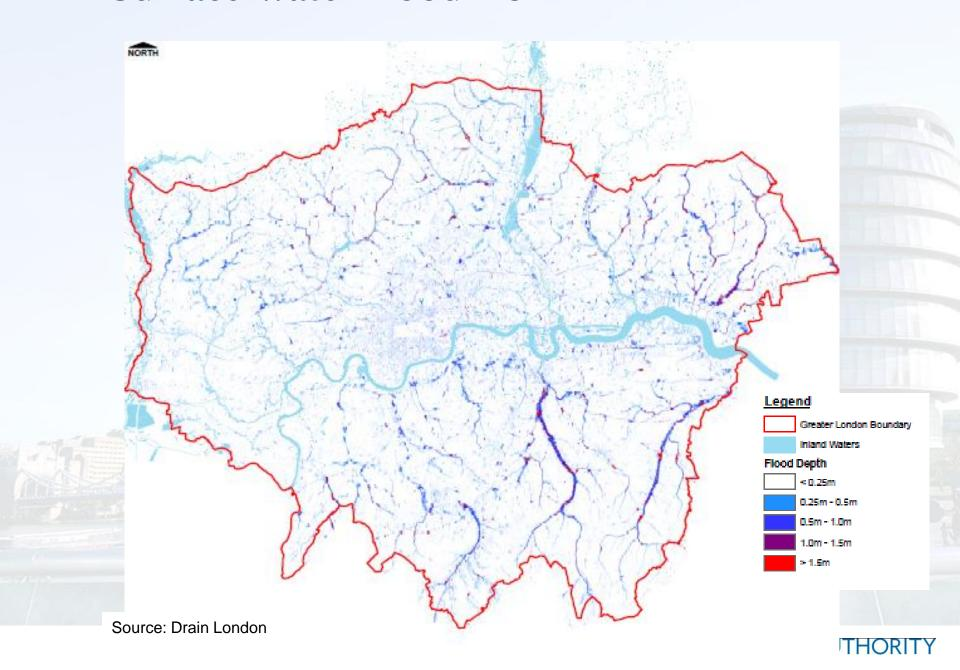
- •no ownership of risk
- •no map of where might get wet
- •fragmented responsibility for delivery
- •low skills base outside consultancies
- •33 boroughs, therefore 33 ways of working
- •Summer floods 2007 £3bn insured losses
- •Government commissioned 'Pitt Review'
- •Flood and Water Management Act

Drain London

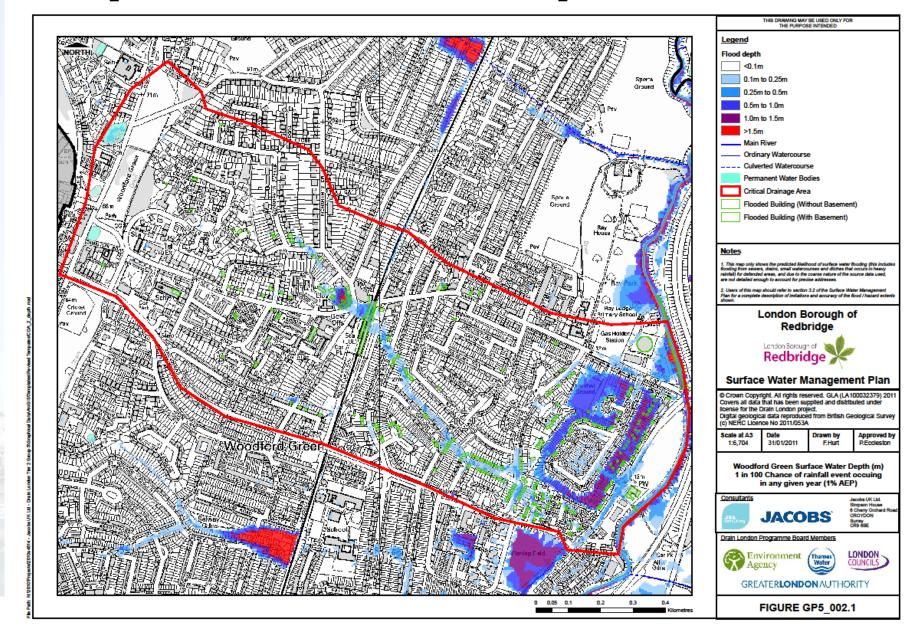
- 1. Map surface water flood risk across London
- 2. Identify 'critical drainage areas'
- 3. Develop surface water management plans for each London Borough
- 4. Undertake actual flood risk mitigation projects



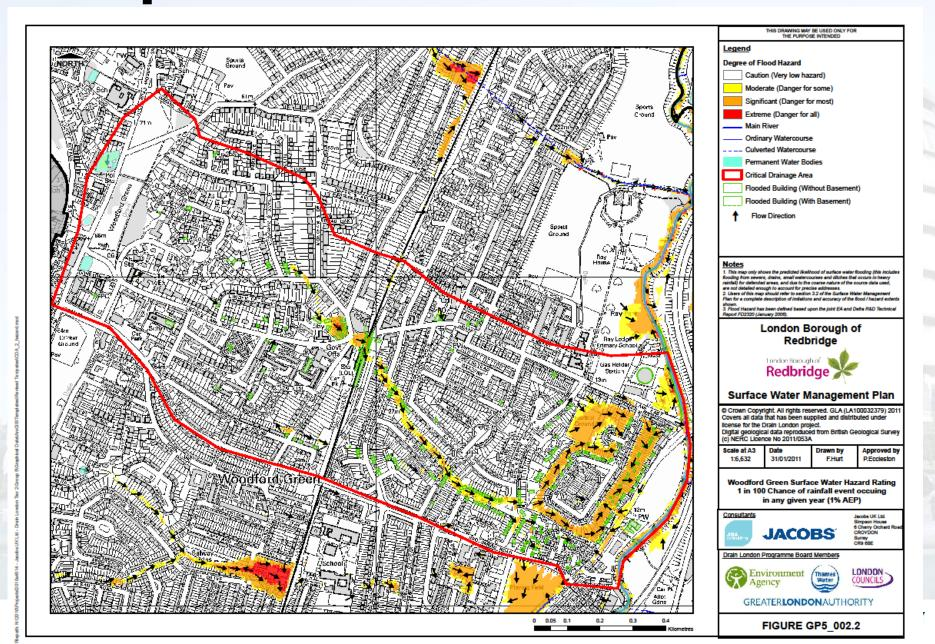
Surface water flood risk



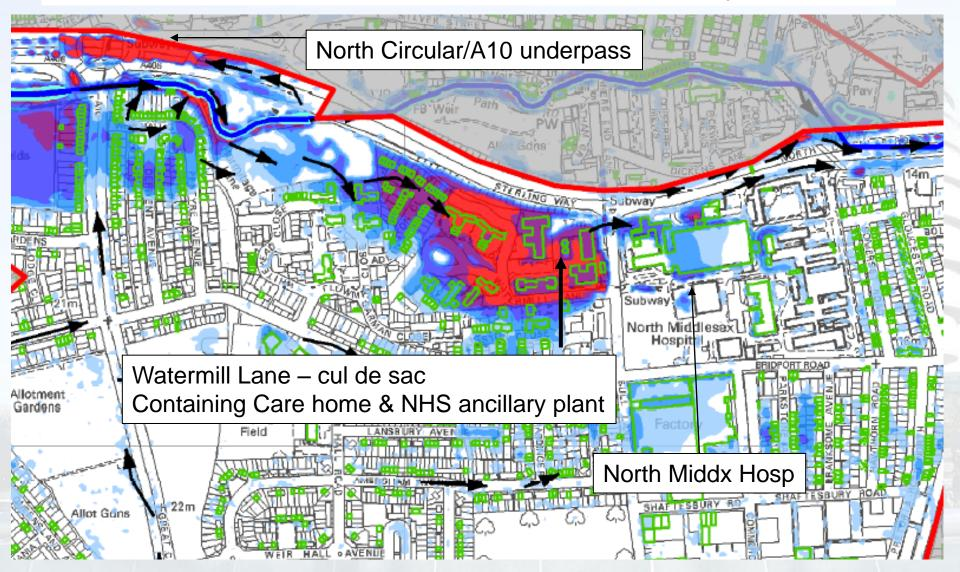
Output - Flood Depth



Output - Flood Hazard

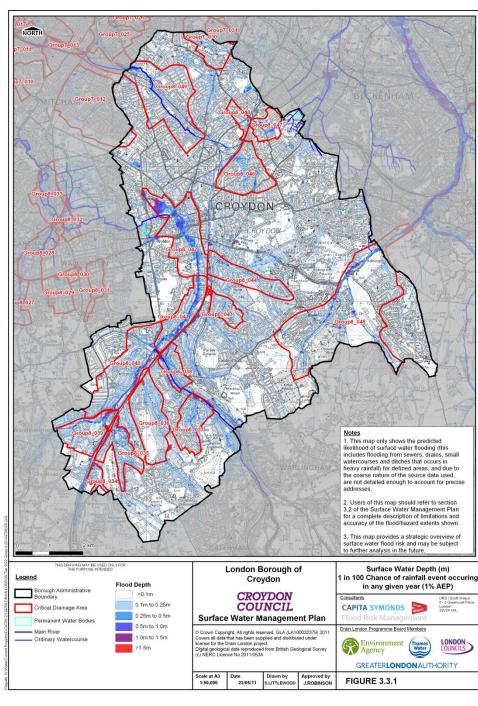


Flood Depth – CDA Group4_009 1in 100year +CC



Critical Drainage Area





Deliverables

- •EA published all Preliminary Flood Risk Appraisals
- •Every borough has a draft SWMP and developing their flood risk management strategies







WHAT TO DO

These are the warnings issued by the Environment Agency in the event of a flood



FLOOD ALERT

What it means Flooding is possible. Be prepared.

When it's used

Two hours to two days in advance of flooding

What to do

- Be prepared to act on your flood plan
- · Prepare a flood kit of essential items
- Monitor local water levels and the flood forecast on www.xxxx



FLOOD WARNING

What it means

Flooding is expected. Immediate action is required

When it's used

Half an hour to one day in advance of flooding

What to do

- Move family, pets and valuables to a safe place
- Turn off gas, electricity and water supplies if safe to do so
- Put flood protection equipment in place



WARNIN

What it means Severe flooding. Danger to life

When it's used

When flooding poses a significant threat to life.

What to do

- Stay in a safe place with a means of escape
- Be ready should you need to evacuate from your home
- Co-operate with the emergency services
- . Call 999 if in immedaite danger

Warnings no longer in force

What it means

No further flooding is currently expected in your area

When it's used

When river or sea conditions begin to return to normal

What to do

- Be careful. Flood water may still be around for several days
- If you've been flooded, ring your insurance company as soon as possible

Links between Drain London and Rain Gain

- -A ready-made Forum of key stakeholder
- -Good working relationship with national government
- -Keen to ensure local government can use the transferable pieces of the project
 - -E.g. Workshop pack to enable communities to understand potential flood risk mitigation options for their local area

